Let's go to Kindergarten!

Information and tips to help prepare your child for a healthy start to Kindergarten!





Last Updated Date: March 2024

Haliburton, Kawartha, Pine Ridge District Health Unit 200 Rose Glen Rd. Port Hope, Ontario, L1A3V6 Phone: 1-866-888-4577 Website: www.hkpr.on.ca

Peterborough Public Health 185 King Street Peterborough, Ontario, K9J2R8 Phone: 705-743-1000 | 1-877-743-0101 Website: www.peterboroughpublichealth.ca

We commit to providing accessible information to all. To request this document in an alternate format, contact your local health unit using the contact information above.

This resource was adapted with permission from KFL&A Public Health.

Contents

Getting Started at School	4
Engaging in your Child's Education	5
Helping Children Deal with Stress	6
Kindness Matters	7
Your Child's Immunization Record	8
Healthy Sleep Habits	9
Positive Eating Habits at School	10
Packing Lunch and Snacks for your Child	11
Teach your Growing Eater	12
Let's Get Active	13
Getting to School Safely	14
Backpack Safety	15
Screen Time	16
Sun Safety is Important Year-Round!	17
Be Second Hand Smoke Free	18
Ensuring your Child's Development is on Track	19
Helping your Child with Reading and Writing	20
Your Child's Speech and Language	21
Oral Health is Important	22
Gear Up for School with an Eye Exam	24
Healthy Habits	25
Illness and School	27
Stay Connected	28

Getting Started at School

Starting Kindergarten is an exciting time in your child's life. School is a place where children play, learn and grow in social, emotional and academic ways. It is normal for children and parents to have a mix of emotions about starting school.

To help your child get ready for school, there are many things you can do as part of your regular family routines:

Talk with your child about how they feel about starting school and what to expect.

Read and use the information and tips in this booklet.

Set-up play dates with other children in small and large groups.

Create healthy routines for being active, eating well, and getting enough sleep. This will help make the transition easier.

Keep a positive attitude about starting school. Children who get excited about learning generally do well in kindergarten.



For More Ideas Visit:

How Can I Prepare my Child for Kindergarten | Government of ON

EarlyON

EarlyON child and family centres offer free drop-in programs. They are open to caregivers and children up to 6 years of age. If you want to meet people, get advice, learn or play with your child, find the centre closest to you:

Find an EarlyON centre | Government of ON

Engaging in your Child's Education

Being engaged in your child's education is key to setting them up for long-term well-being and school success.

Engage in your child's education by:

Meeting and communicating with your child's teacher.

Talking to your child about their day at school.

Providing a positive learning environment at home.

Helping your child develop positive attitudes towards learning.

Reading to or with your child every day.

Encouraging your child to draw, scribble, copy shapes, and print.

For more information on how to engage with your child's education visit:

Parent Engagement | CODE





Helping Children Deal with Stress

Starting Kindergarten can be a stressful time for some children and parents. Help your child deal with stress by teaching them how to "self-regulate", which means helping them manage their emotions.

Ask yourself:

"What happened to this child?" instead of "What is wrong with this child?"

Focus on:

Connecting, listening and responding as strategies to help.

Help children to feel good about themselves. This can be done by accepting them for who they are.

If you have questions or concerns about your child's mental well-being, look for support options through:

Student mental health support:

Parents and Caregivers | School Mental Health Ontario

Children's mental health support:

Finding Help | Childrens Mental Health Ontario

In Northumberland County:

1-877-688-0007 or 905-372-0007

Rebound Child and Youth Services Northumberland

For more tips on helping your child manage their emotions visit:

- Self-regulation for Parents | The Mehrit Centre
- Help your Child Self-regulate | Pearson Canada
- Let's go to Kindergarten! | HPEPH
- Your Child's Mental Health | Caring for Kids



Kindness Matters

Teaching children about kindness and how to be kind helps them:

Learn the importance of caring for others' needs.

Feel a sense of belonging.

Improve their self esteem.

Develop skills necessary to make and keep healthy relationships.



Be a good role model and foster acts of kindness:

Be kind with words:	Saying "good morning", "hello", "thank you", "how can I help you?"
Be kind with actions:	Rake leaves for a neighbour, participate in charity events, encourage taking turns and sharing, pick flowers for a friend.
Talk about kindness:	When you see your child being kind, name it and point out when they are kind to someone else.



Your Child's Immunization Record

It is a parent/caregiver's responsibility to report your child's immunizations and any updates to your local Public Health Unit. Doctors and Nurse Practitioners do not automatically send immunization updates to Public Health.

Peterborough Public Health Immunization Program

Online Immunization Program | PPH

Mail 185 King St, Peterborough Ontario K9J 2R8

Telephone: 705-743-1000 ext. 139

Fax: 705-743-2897



Haliburton, Kawartha, Pine Ridge (HKPR) District Health Unit Immunization Program

Online Immunization Program | HKPR

Mail 200 Rose Glen Road, Port Hope, Ontario L1A 3V6

Telephone: 1-866-888-4577 ext. 1507

Fax: 905-885-5352

Helpful Reminders:

Students attending school must be up-to-date with immunizations or have a valid exemption.

Your child is due for immunizations between 4 and 6 years of age.

Keep your child's immunization record updated and in a safe place.

Option: Download CANImmunize app for free on iOS and Android.

For more information on how to protect children with safe and reliable vaccines:

Recommended Immunizations for Children | Immunize Canada



Healthy Sleep Habits

It is important to develop healthy sleep habits for your child. This will prepare them to learn at school. Children who do not sleep well are at risk of poor behaviour, aggression, or a short attention span.

Tips for success at bedtime:

Have a consistent bedtime routine everyday.

Choose relaxing activities like a bath, reading from a book, or quiet chat before bed.

Avoid TV, computer time, video games, or phone use for one hour before bedtime.



Sleep guidelines:

Aim for uninterrupted sleep with consistent bed and wake-up times, even on weekends.

Age in Years	Hours of Sleep Required	
3 to 4	10 - 13 (may include a nap)	
5 to 13	9 - 11	



For more information on age-appropriate sleep guidelines:

24 Hour Movement Guidelines | CSEP

Positive Eating Habits at School

Kindergarten is the best time to establish positive eating habits at school. Offering a variety of nutritious food gives your child the nutrients and energy they need to learn, grow and play. Use <u>Canada's Food Guide</u> for ideas!



Start your child's school day with breakfast. Try these ideas:

Yogurt with frozen berries topped with dry cereal

Veggie omelet with whole grain toast

Oatmeal with sliced apple and chopped nuts or seeds

Packing Lunch and Snacks for your Child

Make **half** of what you pack vegetables and fruits. Include whole grain foods and protein foods.

Lunch ideas:	Snack ideas:
Pasta salad, hard-boiled egg and carrots	Whole grain crackers, cheese and sliced peppers
Bean chili, bun and orange slices	Apple slices, whole grain muffin and roasted chickpeas
Whole grain wrap, soy butter and canned fruit (in water or 100% juice)	Sliced cucumber, hummus and pita wedges

Meal and snack tips:

Be a positive role model! Prepare and eat a variety of foods with your child.

Enjoy meals and snacks together.

Power-off devices at mealtime and use the time to connect as a family.

Offer vegetables and fruit at every meal and snack.

Get kids involved!

Student Nutrition Programs

Many schools offer nutritious free food for ALL students to help them perform their best.

Find out if your school has a program and how you can get involved!



Teach your Growing Eater

Children learn to enjoy new foods over time and at their own pace. They eat best when they and their parents each follow their jobs in feeding:



Parents/caregivers decide:	What foods to offer;
	When to offer meals and snacks;
	Where your child eats.
Children decide:	Which foods to eat (from the foods you have served them);
	How much to eat (trust your child knows when they are hungry or full.)

Did You Know?

Labelling food as "healthy" or "unhealthy" does not help learning eaters. In fact, it may make them less likely to try certain foods as they assume they are less tasty.

Instead of labeling foods by healthfulness, call food by its name. For example, broccoli, candy, hamburgers, and cookies.

For more information on packing healthy school lunches: Packing School Lunches | Peterborough Public Health Have nutrition questions? Contact a registered dietitian for free at Health 811. Dial 811 or visit: ontario.ca/health811 to start an online chat.

Let's Get Active

Physical activity is an important part of healthy living at any age. Daily physical activity can improve your child's physical and mental wellbeing.

To help your child be more active:

Limit screen time (e.g. TV, video games).

Spend more time outside.

Spend less time in the car and more time walking.

Think of activities that your child enjoys and try to turn those into opportunities to be active.

Be a role model. When your child sees you enjoying physical activity, they may want to try it too!

Spend time playing in an unstructured, child-led way.



For more information on Physical Activity Guidelines:

Early Years (0-4) 24 hour Movement Guidelines | CSEP

For more information about activity to keep your child moving:

Have a Ball Together | Nexus Health



Getting to School Safely

You can teach your child how to get to school safely. Walking, biking, and scootering to school are great ways to incorporate physical activity into your child's day.

Safety Tips: Walking: Look both ways before crossing the street. Walk on the sidewalk. Follow crossing guard signals. **Biking/Scootering:** Wear a helmet. Have a working bell. Use hand signals. **Taking the Bus:** Listen to the bus driver. Stand in a safe place while waiting for the bus. For more information on bus safety visit: School Bus Safety | Government of ON

Wondering when to transition your child into a booster seat?

Car Seats | Parachute Canada

Let's Go To Kindergarten pg 15

Backpack Safety

Backpacks are a convenient way for your child to transport supplies to and from school. When backpacks are used incorrectly, they can strain muscles and cause back pain.

Tips for backpack safety:

Teach your child to bend their knees to pick up the backpack with both hands.

Ensure your child uses both straps when wearing the backpack to prevent imbalances.

Lighten the load. It is recommended that children carry no more than 10-15% of their body weight in their backpacks. Only pack essentials!

For more information visit:

Using Backpacks Safely | My Health Alberta

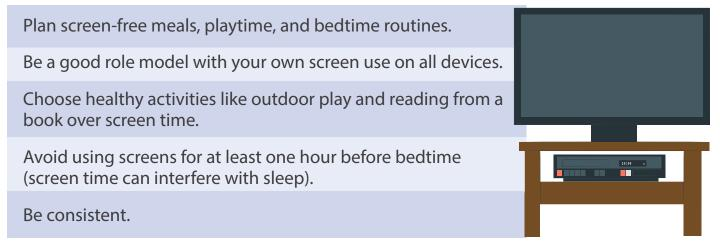




Screen Time

Screen time should be limited to help promote a healthy lifestyle for your child and family. For children 2 to 5 years old, limit routine or regular screen time to less than 1 hour per day.

Tips to reduce screen time:



Too much screen time can lead to:

Weight gain.

Poor quality of sleep.

Decreased school-readiness.

Decreased attention at home and school.

Poor ability to self-regulate.

What can I do if my child is upset with screen time limits?

Set shared family limits at an early age.

Use a calm voice.

Acknowledge child's frustration.

Redirect them to another activity or toy.



For more information:

Screen Time and Young Children | Caring for Kids

Sun Safety is Important Year-Round!

Did you know 80% of your lifetime ultraviolet (UV) radiation exposure happens before 18 years? It is important to make sun safety a priority for your family.

Sun Safety Tips:

Prepare:

Apply sunscreen to your child in the morning, SPF 30 or higher.

Dress your child in loose-fitting, protective clothing made from tightly woven fabric (UV Protection).

Send your child to school with:

- A hat (wide brim is best)
- UV protection sunglasses
- Extra sunscreen
- SPF Lip Balm
- Refillable water bottle

Encourage your child to:


Play in the shade when possible (under trees, shelters, umbrellas)

Sip on water throughout the entire school day

For more information:

Enjoy the sun safely | Canadian Cancer Society





Be Second Hand Smoke Free

No amount of second-hand smoke is safe. Children exposed to second-hand smoke are at greater risk of getting sick and missing school.

Symptoms and illness seen in children exposed to second-hand smoke may include:

Wheezing

Asthma

Other breathing problems (coughing, breathlessness)

Bronchitis

Croup

Pneumonia

Chronic ear infections

It is against the law to smoke or vape in a vehicle carrying children under the age of 16 in Ontario.





For more information:

Second-hand Smoke | Government of Canada

For help quitting or cutting back on smoking:

Visit Smokers' Helpline, talk to your health care provider or call **#811** (Health 811)

Ensuring your Child's Development is on Track

The Looksee Developmental Checklist can help you determine if your child's development is on track. The checklist includes information and activities to do with your child to help with their development. It is free to Ontario residents in a variety of languages.

Sign up to receive checklists at timely developmental intervals. If you have questions, or concerns about your child's development, it is important to speak to your child's health care provider.



Helping your Child with Reading and Writing

Read aloud to your child for at least 15 minutes every day. It is the best way to help them become interested in reading.

Choose the book together.

Enjoy the same book over and over again.

Read a lot of different kinds of books, such as story, fact, poetry, and rhyming books.

Interact with your child while you read the book.

Talk about the pictures and ask questions.



How can you help your child learn to print?

Have paper, crayons and markers on hand.

Help children strengthen their hand and arm muscles used to print.

Practice with playdough, scissors, or playing ball.

Encourage your child to draw, scribble, copy shapes, and print.

For more information about reading and age-appropriate books:

Reading and Books | Kidtalk



Your Child's Speech and Language

It is important for your child to develop strong speech and language skills to do well in school. It will help them to make and keep friends, and to feel comfortable in Kindergarten.

Music and songs help to develop listening skills. The repetitive nature of songs and rhymes helps to develop speech and language skills.



Hearing check:

A child's hearing can be affected by many things during their early years, including ear infections. When a child is unable to hear properly, their speech and language can be affected. If you are concerned about your child's hearing, speak to their health care provider.

For more information about speech, language and hearing:

Five Counties Children's Centre



Oral Health is Important

Good oral health plays an important role in our general health.

Help your child care for their teeth by:

Brushing teeth 2 times per day for at least 2 minutes.

- Using a pea-sized amount of toothpaste with fluoride.
- Helping your child to brush their teeth.
- Changing your child's toothbrush every 3 months or when the bristles lose their shape, and after an illness.

Flossing your child's teeth every day.

Limiting sugary and sticky snacks (e.g., raisins, fruit leather).

Choosing water to sip during the school day. Limit other drinks to mealtime.

Visiting the dentist every 6-9 months.

Lift the Lip

- Lift up your child's lip often to check for anything on the teeth or in the mouth.
- Look for chalky or brown spots on their teeth.
- If found, contact your oral health professional or public health.



Dental care and screening

In-school screening

Oral health staff visit elementary schools to conduct oral health screening every year. This includes a quick look into the mouth with a sterilized mouth mirror. Findings will be shared with parents. This visual screening does not replace a child's regular visit to the dentist.

Dental care

Free dental care is available for eligible children and youth 17 years of age and under, through the Healthy Smiles Ontario (HSO) program.

Call your local health unit for more information.

HKPR District Health Unit (CKL and Haliburton County): 1-866-888-4577 ext. 1247 or for more information on oral health programs for children, see: Financial Assistance for Dental Treatment | HKPR

Peterborough Public Health (Curve Lake and Hiawatha First Nations, and the County and City of Peterborough):

705-743-1000 ext. 265 or for more information on oral health programs for children, see: Oral Health | Peterborough Public Health



For more information:

Oral Health Tips | Government of Canada

Flossing and Brushing | Canadian Dental Association

Gear Up for School with an Eye Exam

Annual eye exams are free for school-aged children 19 years and younger with a valid Ontario health card.

Vision problems are common in children. They can impact:

Learning

Social development

Physical or everyday activities

To ensure ideal vision and development, children should have an eye exam. Begin eye exams at 6 months of age. Your child should have an eye exam before starting kindergarten and each year after.

To find an optometrist near you and book an appointment for your child:

Find an optometrist | College of Optometrists of Ontario

For more information about vision:

Vision | Kidtalk

Eye See Eye Learn Program:

Some optometrists participate in the **Eye See Eye Learn Program**, which provides one pair of cost-free eyeglasses to eligible children who are enrolled in junior or senior kindergarten. To learn more, visit:

Eye See Eye Learn Program | Ontario Association of Optometrists

Healthy Habits

Teaching your child to wash their hands is an important way to keep them healthy.



When should my child wash their hands?

Before and After:	After:
Eating / drinking	Using the bathroom
Playing / using shared equipment	Coughing, sneezing
Playing in a playground	Blowing your nose
	Playing with pets
Remember:	Returning inside from an outdoor activity

Kemember:

Handwashing with soap and water is best! Your child could use alcoholbased hand rubs (ABHR) when their hands are not visibly dirty. When you do not have access to running water, wipe dirty hands with towelettes and then use ABHR.

For more information:


Handwashing for Parents and Children | Caring for Kids

Lessons to learn about coughing & sneezing:

Teach your child to cover their mouth and nose with a tissue when they cough or sneeze.

Teach your child to cough/sneeze into their upper sleeve/ elbow.

Put used tissues in the waste basket and have them wash their hands using soap and water or hand sanitizer.



For more information:

Common Infections and Your Child | Caring for Kids

Illness and School

It is important for your child to stay home when they are sick or feeling unwell.

It is important to pre-screen our children before entering an indoor public place, such as a school.

Use the Ministry of Health screening tool each day:

Self-assessment | Government of Ontario

For more information about respiratory illnesses visit:

Respiratory illness: health and safety measures in schools | Government of Ontario

Also, visit your school board website for their COVID-19 policies.

For more information:

If you are not sure if your child should stay home from school, contact your health care provider.

If you do not have a health care provider visit: Find a doctor or nurse practitioner | Government of Ontario

Masking

Wearing a mask can help to protect your child from respiratory illnesses, including COVID-19. While not required, you and your child can choose to wear a mask while at school or in the community for added protection.



For more information:

Masks and Children During Viral Season | Government of Ontario

Stay Connected

If you have questions about these or other topics, please contact your local health unit.

Residents of **Peterborough County and City, Curve Lake and** Hiawatha First Nations

call 705-743-1000 | or toll free 1-877-743-0101 or visit <u>www.peterboroughpublichealth.ca</u>

Residents of Haliburton County, Northumberland County and City of Kawartha Lakes

call 1-866-888-4577 or visit <u>www.hkpr.on.ca</u>

