Syndromic Surveillance Bi-Weekly Report

Monday August 06 2018 - Sunday August 19 2018



Outbreaks: During this 2-week reporting period, there were no outbreaks reported to Peterborough Public Health.

Absenteeism: The 2017-2018 school year is over and reporting will resume in September 2018.

Emergency (Figures 1-4 below).

The total number of emergency department (ED) visits to the Peterborough Regional Health Centre (PRHC) for the reporting period ranged from 217 to 249 visits per day without exceeding 2 standard deviations level.

- Fever/ILI visits ranged from 1 and 8 visits per day and it did not exceed 2 standard deviations.
- Visit volumes for gastrointestinal illness were between 0 and 4 visits per day without exceeding the 2 standard deviations level.
- Respiratory-related visits for the reporting period ranged from 6 to 23 visits per and it did not exceed 2 standard deviations level.

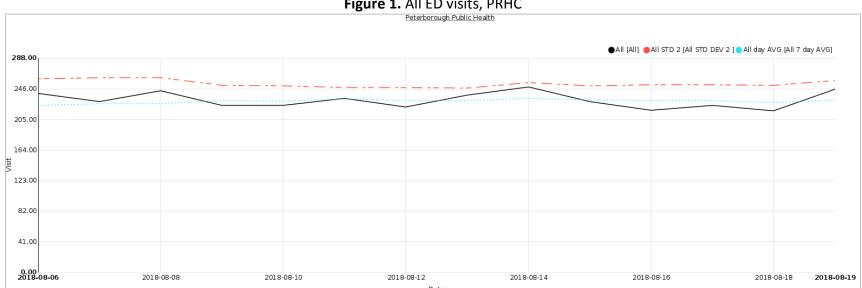


Figure 1. All ED visits, PRHC



Figure 2. Fever/ILI ED visits, PRHC

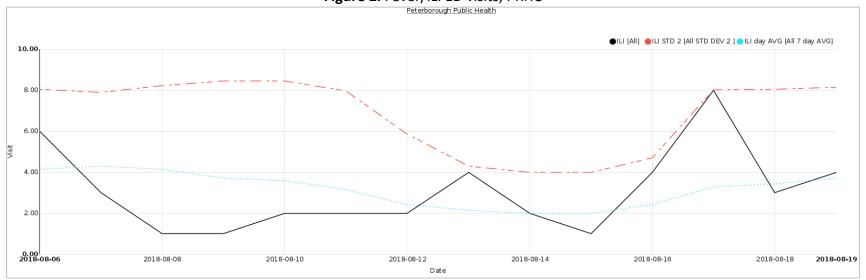
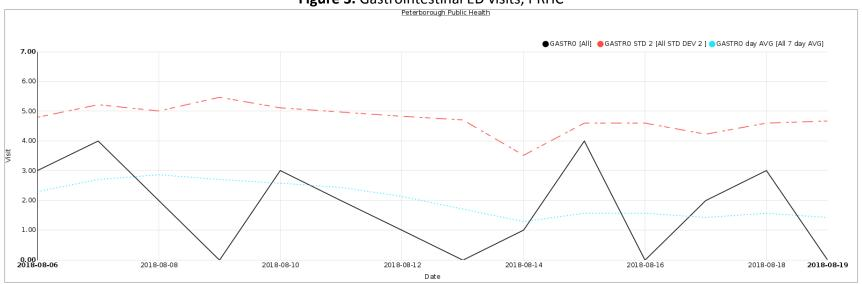


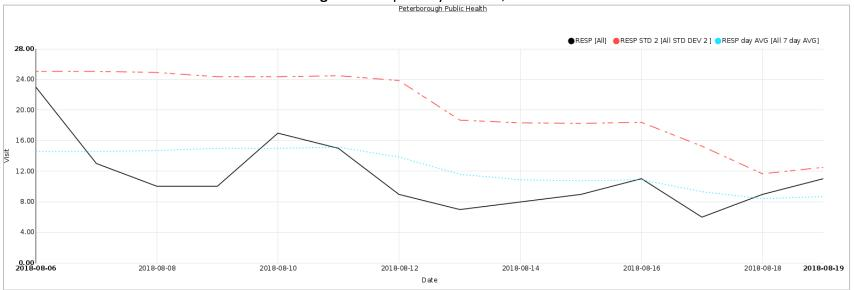
Figure 3. Gastrointestinal ED visits, PRHC



Monday August 06 2018 - Sunday August 19 2018







Sources and Notes:

- Acute Care Enhanced Surveillance Application (ACES); https://aces.kflaphi.ca/#/
- Users will notice that more alerts will be shown. The ACES team has removed the minimum syndrome daily count stipulation that was in place. This rule was originally put into place to prevent over alerting but it was felt this logic was flawed because most alerts were only coming in for high volume syndromes like RESP, AST etc. and alerts were not being run on low volume syndromes like OPI, TOX etc. The algorithms will now run on both high and low volume public health pertinent syndromes.
- Kawartha Pine Ridge District School Board (KPRDSB)
- Peterborough, Victoria Northumberland & Clarington Catholic District School Board (PVNCCDSB)